

DATA SHEET

SMV1245-011LF Hyperabrupt Junction Tuning Varactor

Applications

• Wideband RF and microwave VCOs

Features

- · High tuning ratio
- Low series resistance
- Designed for high volume, low-cost applications
- Small footprint SOD-323 (1.60 x 1.15 mm) package (MSL1, 260 °C per JEDEC J-STD-020)



Skyworks Green[™] products are RoHS (Restriction of Hazardous Substances)-compliant, conform to the EIA/EICTA/JEITA Joint Industry Guide (JIG) Level A guidelines, are halogen free according to IEC-61249-2-21, and contain <1,000 ppm antimony trioxide in polymeric materials.

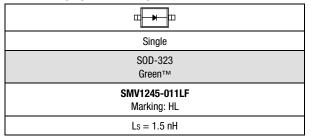


Description

The SMV1245-011LF is a surface mount varactor diode designed for very low series resistance applications such as RF and microwave VCOs.

The SOD-323 packaging option is defined in Table 1. The absolute maximum ratings of the SMV1245-011LF varactor are provided in Table 2. Electrical specifications are specified in Table 3. Figure 1 shows the typical performance of capacitance versus reverse voltage. The SPICE model for the SMV1245-011LF is shown in Figure 2 and the associated model parameters are provided in Table 4. The relationship between voltage and capacitance for the SMV1245-011LF is shown in Table 5.

Table 1. Packaging and Marking





The Pb-free symbol or "LF" in the part number denotes a lead-free, RoHScompliant package unless otherwise noted as GreenTM. Tin/lead (Sn/Pb) packaging is not recommended for new designs.

Table 2. SMV1245-011LF Absolute Maximum Ratings

| Parameter | Symbol | Minimum | Typical | Maximum | Units |
|-----------------------|--------|-------------|---------|---------|-------|
| Power dissipation | Pois | | | 250 | mW |
| Forward current | lf | | | 20 | mA |
| Operating temperature | Тор | - 55 | | +125 | °C |
| Storage temperature | Tstg | – 55 | | +150 | °C |

Note: Exposure to maximum rating conditions for extended periods may reduce device reliability. There is no damage to device with only one parameter set at the limit and all other parameters set at or below their nominal value. Exceeding any of the limits listed here may result in permanent damage to the device.

CAUTION: Although this device is designed to be as robust as possible, Electrostatic Discharge (ESD) can damage this device. This device must be protected at all times from ESD. Static charges may easily produce potentials of several kilovolts on the human body or equipment, which can discharge without detection. Industry-standard ESD precautions should be used at all times. The SMV1245-011LF varactor is a Class 0 Human Body Model (HBM) ESD device.

Table 3. SMV1245-011LF Electrical Specifications (Note 1) (Top = 25 °C, Unless Otherwise Noted)

| Parameter | Symbol | Test Condition | Min | Typical | Max | Units |
|---------------------------|------------|--|--------------|---------|--------------|--------|
| Reverse leakage current | I R | V _R = 20.8 V | | | 50 | nA |
| Reverse breakdown voltage | VBR | $I_R = 10 \mu A$ | 26 | | | ٧ |
| Capacitance | Ст | $V_R = 1 V, f = 1 MHz$ | 4.4 | | 5.4 | pF |
| Capacitance ratio | Стг | Ст (1 V)/Ст (3 V) Ст (1 V)/Ст (9 V) | 1.47 3.50 | | 1.76 4.20 | - - |
| Series resistance | Rs | V _R = 1 V, f = 500 MHz | | | 2 | Ω |

Note 1: Performance is guaranteed only under the conditions listed in this Table.

Typical Performance Characteristics

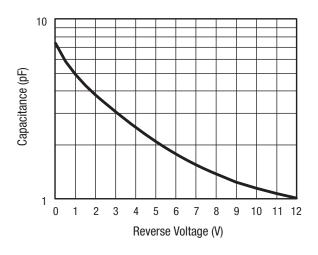


Figure 1. Capacitance vs Reverse Voltage @ 25 °C

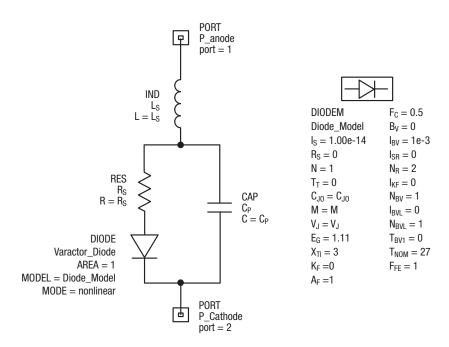


Figure 2. SPICE Model

Table 4. SPICE Model Parameters

| Part Number | CJO (pF) | (V) | М | C _P (pF) | Rs (Ω) | Ls (nH) |
|---------------|-------------|-----|-----|------------------------|-----------|------------|
| SMV1245-011LF | 6.9 | 3.5 | 1.7 | 0.47 | 2 | 1.7 |

Table 5. Capacitance vs Reverse Voltage

| Voltage (V _R) | Typical Capacitance (C _T) | | | | |
|---------------------------|---------------------------------------|--|--|--|--|
| (V) | (pF) | | | | |
| 0 | 7.37 | | | | |
| 0.5 | 5.84 | | | | |
| 1.0 | 4.93 | | | | |
| 1.5 | 4.28 | | | | |
| 2.0 | 3.79 | | | | |
| 2.5 | 3.40 | | | | |
| 3.0 | 3.06 | | | | |
| 3.5 | 2.76 | | | | |
| 4.0 | 2.51 | | | | |
| 4.5 | 2.28 | | | | |
| 5.0 | 2.09 | | | | |
| 5.5 | 1.92 | | | | |
| 6.0 | 1.78 | | | | |
| 6.5 | 1.66 | | | | |
| 7.0 | 1.55 | | | | |
| 7.5 | 1.46 | | | | |
| 8.0 | 1.38 | | | | |
| 8.5 | 1.32 | | | | |
| 9.0 | 1.26 | | | | |
| 9.5 | 1.20 | | | | |
| 10.0 | 1.16 | | | | |
| 10.5 | 1.12 | | | | |
| 11.0 | 1.08 | | | | |
| 11.5 | 1.05 | | | | |
| 12.0 | 1.02 | | | | |

Package and Handling Information

Package dimensions for the SOD-323 are shown in Figure 3, and tape and reel dimensions are provided in Figure 4.

Instructions on the shipping container label regarding exposure to moisture after the container seal is broken must be followed. Otherwise, problems related to moisture absorption may occur when the part is subjected to high temperature during solder assembly.

The SMV1245-011LF is rated to Moisture Sensitivity Level 1 (MSL1) at 260 $^{\circ}$ C. It can be used for lead or lead-free soldering.

For additional information, refer to the Skyworks Application Note, *Solder Reflow Information*, document number 200164.

Care must be taken when attaching this product, whether it is done manually or in a production solder reflow environment. Production quantities of this product are shipped in a standard tape and reel format.

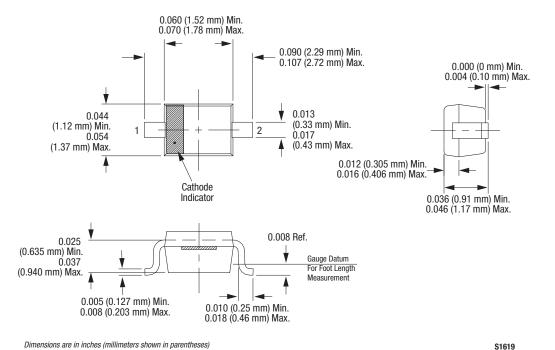


Figure 3. SMV1245-011LF SOD-323 Package Dimensions

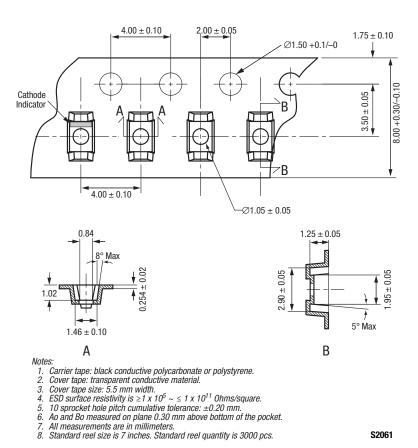


Figure 4. SOD-323 Tape and Reel Dimensions

S2061

DATA SHEET • SMV1245-011LF HYPERABRUPT JUNCTION TUNING VARACTOR

Ordering Information

| Model Name | Manufacturing Part Number |
|---|---------------------------|
| SMV1245-011LF Hyperabrupt Junction Tuning Varactors | SMV1245-011LF |

Copyright © 2002-2007, 2009, 2010 Skyworks Solutions, Inc. All Rights Reserved.

Information in this document is provided in connection with Skyworks Solutions, Inc. ("Skyworks") products or services. These materials, including the information contained herein, are provided by Skyworks as a service to its customers and may be used for informational purposes only by the customer. Skyworks assumes no responsibility for errors or omissions in these materials or the information contained herein. Skyworks may change its documentation, products, services, specifications or product descriptions at any time, without notice. Skyworks makes no commitment to update the materials or information and shall have no responsibility whatsoever for conflicts, incompatibilities, or other difficulties arising from any future changes.

No license, whether express, implied, by estoppel or otherwise, is granted to any intellectual property rights by this document. Skyworks assumes no liability for any materials, products or information provided hereunder, including the sale, distribution, reproduction or use of Skyworks products, information or materials, except as may be provided in Skyworks Terms and Conditions of Sale

THE MATERIALS, PRODUCTS AND INFORMATION ARE PROVIDED "AS IS" WITHOUT WARRANTY OF ANY KIND, WHETHER EXPRESS, IMPLIED, STATUTORY, OR OTHERWISE, INCLUDING FITNESS FOR A PARTICULAR PURPOSE OR USE, MERCHANTABILITY, PERFORMANCE, QUALITY OR NON-INFRINGEMENT OF ANY INTELLECTUAL PROPERTY RIGHT; ALL SUCH WARRANTIES ARE HEREBY EXPRESSLY DISCLAIMED. SKYWORKS DOES NOT WARRANT THE ACCURACY OR COMPLETENESS OF THE INFORMATION, TEXT, GRAPHICS OR OTHER ITEMS CONTAINED WITHIN THESE MATERIALS. SKYWORKS SHALL NOT BE LIABLE FOR ANY DAMAGES, INCLUDING BUT NOT LIMITED TO ANY SPECIAL, INDIRECT, INCIDENTAL, STATUTORY, OR CONSEQUENTIAL DAMAGES, INCLUDING WITHOUT LIMITATION, LOST REVENUES OR LOST PROFITS THAT MAY RESULT FROM THE USE OF THE MATERIALS OR INFORMATION, WHETHER OR NOT THE RECIPIENT OF MATERIALS HAS BEEN ADVISED OF THE POSSIBILITY OF SUCH DAMAGE.

Skyworks products are not intended for use in medical, lifesaving or life-sustaining applications, or other equipment in which the failure of the Skyworks products could lead to personal injury, death, physical or environmental damage. Skyworks customers using or selling Skyworks products for use in such applications do so at their own risk and agree to fully indemnify Skyworks for any damages resulting from such improper use or sale.

Customers are responsible for their products and applications using Skyworks products, which may deviate from published specifications as a result of design defects, errors, or operation of products outside of published parameters or design specifications. Customers should include design and operating safeguards to minimize these and other risks. Skyworks assumes no liability for applications assistance, customer product design, or damage to any equipment resulting from the use of Skyworks products outside of stated published specifications or parameters.

Skyworks, the Skyworks symbol, and "Breakthrough Simplicity" are trademarks or registered trademarks of Skyworks Solutions, Inc., in the United States and other countries. Third-party brands and names are for identification purposes only, and are the property of their respective owners. Additional information, including relevant terms and conditions, posted at www.skyworksinc.com, are incorporated by reference.